Transactions and Recovery

Transactions and Recovery

DBMSs offer two important concepts:

- 1. transaction support
 - a sequence of operations is combined into one compound operation
 - transactions can be execution concurrently with well defined semantics
- 2. recovery
 - the machine/DBMS/user code can crash at an arbitrary point in time, errors can occur, etc.
 - ▶ the recovery component ensures that no (committed) data is lost, instance is consistent

Implementation of both is intermingled, therefore we consider them together.

Why Transactions?

Transfer money from account A to account B

- read the account balance of A into the variable a: read(A,a);
- reduce the balance by EURO 50,–: a := a 50;
- write back the new account balance: write(A,a);
- read the account balance of B into the variable b: read(B,b);
- increase the balance by EURO 50,-: b := b + 50;
- write back the new account balance: write(B,b);

Many issues here: crashes, correctness, concurrency, ...

Operations

- begin of transaction (BOT):
 - marks the begin of transaction
 - ▶ in SQL: begin transaction
 - often implicit
- commit:
 - terminates a successful transaction
 - ▶ in SQL: commit [transaction]
 - all changes are permanent now
- abort:
 - terminates an unsuccessful transaction
 - ▶ in SQL: rollback [transaction]
 - undoes all changes performed by the transaction
 - might be triggered externally

All transactions either commit or abort.

ACID

Transactions should offer ACID properties:

- Atomicity
 - the operations are either executed completely or not at all
- Consistency
 - a transaction brings a database instance from one consistent state into another one
- Isolation
 - currently running transactions are not aware of each other
- Durability
 - once a transaction commits successfully, its changes are never lost

Transactions and Recovery

The concept of *recovery* is related to the *transaction* concept:

- the DBMS must handle a crash at an arbitrary point in time
- first, the DBMS data structures must survive this
- second, transaction guarantees must still hold
- Atomicity
 - in-flight transactions must be rolled back at restart
- Consistency
 - consistency guarantees must still hold
- Durability
 - committed transactions must not be lost, even though data might still be in transient memory

Sometimes the dependency is mutual

- Isolation
 - ▶ some DBMS use the recovery component for transaction isolation

Technical Aspects

The logical concept *transactions* and *recovery* can be seen under (largely orthogonal) technical aspects:

- concurrency control
- logging

As we will see, both are relevant for both logical concepts.

Multi User Synchronization

- executing transactions (TA) serialized is safe, but slow
- transactions are frequently delayed (wait for disk, user input, ...)
- in serial execution, would block all other TAs
- concurrent execution is desirable for performance reasons

But: simple concurrent execution causes a number of problems.

Lost Update

$$\begin{array}{ccc} T_1 & T_2 \\ \text{bot} & & & \\ r_1(x) & & & \\ & \hookrightarrow & \text{bot} \\ & & r_2(x) \\ w_1(x) & \hookleftarrow & & \\ & \hookrightarrow & w_2(x) \\ \text{commit} & \hookleftarrow & \\ & \hookrightarrow & \text{commit} \end{array}$$

The result of transaction T_1 is lost.

Dirty Read

$$\begin{array}{ccc} T_1 & T_2 \\ \hline bot \\ \hookrightarrow & bot \\ r_2(x) \\ w_2(x) \\ r_1(x) & \hookleftarrow \\ w_1(y) \\ commit \\ \hookrightarrow & abort \\ \hline \end{array}$$

 T_1 reads an invalid value x.

Non-Repeatable Read

$$\begin{array}{ccc}
T_1 & T_2 \\
\text{bot} \\
r_1(x) & \\
& \hookrightarrow & \text{bot} \\
& w_2(x) \\
& \text{commit} \\
r_1(x) & \hookleftarrow & \\
& \cdots & \\
\end{array}$$

 T_1 reads the value x twice, with different results.

Phantom Problem

```
T_2
      bot
select count(*)
   from R;
                             bot
                      insert into R . . . :
                           commit
select count(*)
   from R;
      . . .
```

 T_1 sees a new tuple during hit second access.

Serial Execution

These problems vanish with serial execution

- a transaction always controls the whole DBMS
- no conflicts possible
- but poor performance

Instead: execute transaction as if they were serial

- if they behave as if they were serial they cause no problems
- concept is called *serializable*
- requires some careful bookkeeping

Formal Definition of a Transaction

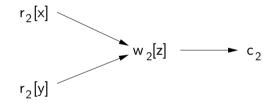
- Possible operations of a TA T_i
 - $ightharpoonup r_i(A)$: read the data item A
 - \triangleright $w_i(A)$: write the data item A
 - \triangleright a_i : abort
 - $ightharpoonup c_i$: commit successfully

bot: begin of transaction (implicit)

- A TA T_i is a partial order of operations with the order relation <_i such that
 - ▶ $T_i \subseteq \{r_i[x], w_i[x] \mid x \text{ is a data item}\} \cup \{a_i, c_i\}$
 - $ightharpoonup a_i \in T_i$, iff $c_i \notin T_i$
 - Let t be a_i or c_i . Then for all other operations p_i : $p_i <_i t_i$
 - ▶ If $r_i[x] \in T_i$ and $w_i[x] \in T_i$, then either $r_i[x] <_i w_i[x]$ or $w_i[x] <_i r_i[x]$

Example

• transactions are often drawn as directed acyclic graphs (DAGs)



- $r_2[x] <_2 w_2[z]$, $w_2[z] <_2 c_2$, $r_2[x] <_2 c_2$, $r_2[y] <_2 w_2[z]$, $r_2[y] <_2 c_2$
- transitive relationships are contained implicitly

Schedules

- multiple transactions can be executed concurrently
- this is captured by a schedule
- a schedules orders the operations of the TAs relative to each other
- due to the concurrent execution of operations the schedule defines only partial ordering

Conflicting Operations

- operations that are conflicting must not be executed in parallel
- two operations are in conflict if both operate on the same data item and at least one of the two is a write operation

	T_i				
T_{j}	$r_i[x]$	$w_i[x]$			
$r_j[x]$		一			
$w_j[x]$		_			

Definition of a Schedule

- Let $T = \{T_1, T_2, \dots, T_n\}$ be a set of transaction
- A schedule H over T is a partial order with order relation $<_H$, such that
 - $H = \bigcup_{i=1}^n T_i$
 - ightharpoonup $<_H\supseteq\bigcup_{i=1}^{n}<_i$
 - For all conflicting operations $p, q \in H$ the following holds: either $p <_H q$ or $q <_H p$

Example

(Conflict-)Equivalence

- The schedules H and H' are (conflict-)equivalent ($H \equiv H'$), if:
 - both contain the same set of TAs (including the corresponding operations)
 - both order conflicting operations of non-aborted TAs in the same way
- the general idea is that executing conflicting operations in the same order will produce the same result

The Classical Architecture

Example

$$r_1[x] \rightarrow w_1[y] \rightarrow r_2[z] \rightarrow c_1 \rightarrow w_2[y] \rightarrow c_2$$

$$\equiv r_1[x] \rightarrow r_2[z] \rightarrow w_1[y] \rightarrow c_1 \rightarrow w_2[y] \rightarrow c_2$$

$$\equiv r_2[z] \rightarrow r_1[x] \rightarrow w_1[y] \rightarrow w_2[y] \rightarrow c_2 \rightarrow c_1$$

$$\not\equiv r_2[z] \rightarrow r_1[x] \rightarrow w_2[y] \rightarrow w_1[y] \rightarrow c_2 \rightarrow c_1$$

Serializability

- serial schedules are safe, therefore we are interested in schedules with similar properties
- in particular we want schedules that are equivalent to a serial schedule
- such schedules are called serializable

Serializability (2)

- Definition
 - ightharpoonup The committed projections C(H) of a schedule H contains only the committed TAs
 - ▶ A schedule H is *serializable*, if $\exists H_s$ such that H_s is serial and $C(H) \equiv H_s$.

Serializability (3)

- How to check for serializability?
- A schedule H is serializable if and only if the serializability graph SG(H) is acyclic.

Serializability Graph

- The serializability graph SG(H) of a schedule $H = \{T_1, \dots, T_n\}$ is a directed graph with the following properties
 - the nodes are formed by the committed transactions from H
 - ▶ two TAs T_i and T_j are connected by an edge from T_i to T_j if there exist two operations $p_i \in T_i$, $q_i \in T_h$ such that p_i and q_i are in conflict and $p_i <_H q_i$.

Example

Schedule H

$$H = w_1[x] \to w_1[y] \to c_1 \to r_2[x] \to r_3[y] \to w_2[x] \to c_2 \to w_3[y] \to c_3$$

• *SG(H)*

$$F_{2}$$

$$F_{3}$$

$$F_{3}$$

$$F_{4}$$

Example (2)

- *H* is serializable
- equivalent serial schedules

$$H_s^1 = T_1 \mid T_2 \mid T_3$$

$$H_s^2 = T_1 \mid T_3 \mid T_2$$

$$H \equiv H_s^1 \equiv H_s^2$$

Example (3)

$$H = \begin{array}{cccc} r_1[x] & \rightarrow & w_1[x] & \rightarrow & w_1[y] & \rightarrow & c_1 \\ & \uparrow & & \uparrow & & \uparrow \\ & \swarrow & r_2[x] & \rightarrow & w_2[y] & \rightarrow & c_2 \\ & \downarrow & & & \downarrow \\ & & r_3[x] & \rightarrow & w_3[x] & \rightarrow & c_3 \end{array}$$

$$T_3$$
 $FG(H) = T_2 \qquad \uparrow \qquad \qquad \downarrow \qquad \qquad \downarrow$

Example (4)

- *H* is serializable
- equivalent serial schedules

$$H_s^1 = T_2 \mid T_1 \mid T_3$$
$$H \equiv H_s^1$$

Example (5)

$$H = \begin{array}{ccc} w_1[x] & \to & w_1[y] & \to & c_1 \\ \uparrow & & \downarrow & \\ r_2[x] & \to & w_2[y] & \to & c_2 \end{array}$$

$$SG(H) = T_1 \subseteq T_2$$

• *H* is not serializable

Additional Properties of a Schedule

- Besides serializability, other properties are desirable, too:
 - recoverability
 - avoiding cascading aborts: ACA
 - strictness

Recoverability is required for correctness, the others are more nice to have (but are crucial for some implementations).

Additional Properties of a Schedule (2)

- Before looking at more properties, we define the reads-from relationship
- A TA T_i read (data item x) from TA T_j , if
 - \triangleright $w_j[x] < r_i[x]$
 - ightharpoonup $a_j \not < r_i[x]$
 - ▶ if $\exists w_k[x]$ such that $w_j[x] < w_k[x] < r_i[x]$, then $a_k < r_i[x]$
- a TA can read from itself

Recoverability

- A schedule is recoverable, if
 - lacktriangle Whenever TA T_i reads from another TA T_j (i
 eq j) and $c_i \in H$, then $c_j < c_i$
- the TAs must adhere to a certain commit order
- non-recoverable schedules may cause problems with C and/or D of the ACID properties

Recoverability (2)

$$H = w_1[x] r_2[x] w_2[y] c_2 a_1$$

- *H* is not recoverable
- this has some unfortunate consequences:
 - if we keep the updates from T_2 then the data is inconsistent (T_2 has read data from an aborted transaction)
 - ightharpoonup if we undo T_2 , the we change committed data

Cascading Aborts

step	\mathcal{T}_1	T_2	T_3	T_4	T_5
0.					
1.	$w_1[x]$				
2.		$r_2[x]$			
3.		$r_2[x]$ $w_2[y]$			
4.			$r_3[y]$		
5.			$w_3[z]$		
6.				$r_4[z]$	
7.				$w_4[v]$	
8.					$r_5[v]$
9.	a_1 (abort)				

Cascading Aborts (2)

- A schdule avoids cascading aborts, if the following holds
 - whenever a TA T_i reads from another TA T_j $(i \neq j)$, then $c_j < r_i[x]$
- We must only read from transactions that have committed already.

Strictness

- A schedule is *strict*, if the following holds
 - for any two operations $w_j[x] < o_i[x]$ (with $o_i[x] = r_i[x]$ or $w_i[x]$) either $a_j < o_i[x]$ or $c_j < o_i[x]$
- We must only read from committed transactions, and only overwrite changes made by committed transactions.

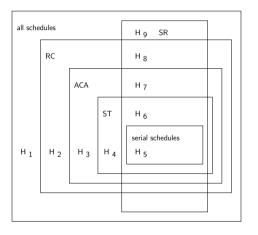
Strictness (2)

Only strict schedules allow for physical logging during recovery

$$egin{array}{ll} x=0 \ w_1[x,1] & \mbox{before image of} \ T_1 \colon 0 \ x=1 \ w_2[x,2] & \mbox{before image of} \ T_2 \colon 1 \ x=2 \ a_1 \ c_2 \ \end{array}$$

When aborting $T_1 \times would$ incorrectly be set to 0.

Classification of Schedules



SR: serializable, RC: recoverable, ACA: avoids cascading aborts, ST: strict

Scheduler

- the *scheduler* orders incoming operations such that the resulting schedule is serializable and recoverable.
- options:
 - execute (immediately)
 - reject
 - delay
- two main classes of strategies:
 - pessimistic
 - optimistic

Pessimistic Scheduler

- scheduler delays incoming operations
- for concurrent operations, the scheduler picks a safe execution order
- most prominent example: lock-based scheduler (very common)

Optimistic Scheduler

- scheduler executes incoming operations as quickly as possible
- might have to rollback later
- most prominent example: time-stamp based scheduler

Lock-based Scheduling

- The main idea is simple:
 - each data item has an associated lock
 - \triangleright before a TA T_i accesses a data item, it must acquire the associated lock
 - ightharpoonup if another TA T_j holds the lock, T_i has to wait until T_j releases the lock
 - only one TA may hold a lock (and access the corresponding data item)
- how to guarantee serializability?

Two-Phase Locking

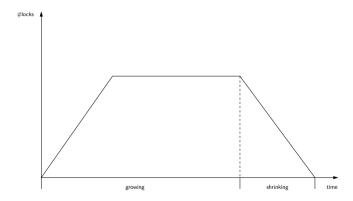
- Abbreviated as 2PL
- Two lock modes:
 - ► *S* (shared, read lock)
 - ► X (exclusive, write lock)
 - compatibility matrix:

	held lock		
acquired lock	none	S	X
S			_
X		_	ı

Definition

- before accessing a data item a TA must acquire the corresponding lock
- a TA must not request a lock that it already holds
- if a lock cannot be granted immediately, the TA is put into a wait queue
- a TA most not acquire new locks once it has released a lock (two phases)
- at commit (or abort) all held locks must be released

Two Phases



- growing phase: locks are acquired, but not released
- shrinking phase: locks are released, but not acquired

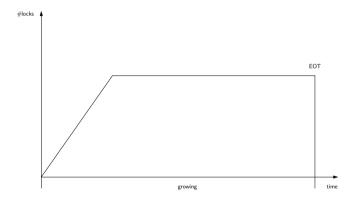
Concurrency with 2PL

Schritt	T_1	T_2	remarks
1.	вот		
2.	lockX[x]		
3.	r[x]		
4.	w[x]		
4. 5.	. ,	BOT	
6.		lockS[x]	T_2 has to wait
7.	lockX[y]		_
8.	$r[y]^{-1}$		
9.	unlockX[x]		T_2 wakes up
10.		r[x]	
11.		r[x] lockS [y]	T_2 has to wait
12.	w[y]		_
13.	unlockX[y]		T_2 wakes up
14.		r[y]	
15.	commit		
16.		unlockS[x]	
17.		unlockS[v]	
18.		commit	

Strict 2PL

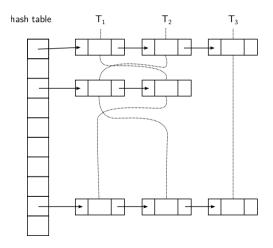
- 2PL does not avoid cascading aborts
- extension to strict 2PL:
 - ▶ all locks must be held until the end of transaction
 - avoids cascading aborts (the schedule is even strict)

Strict 2PL (2)



Lock Manager

locks are typically organized in a hash table



Lock Manager (2)

Traditional architecture:

- one mutex per lock chain
- within the lock, separate locking/waiting mechanism
- syncing chain mutex/lock latch needs some care to maximize concurrency
- lock includes ownership and lock mode information

Separate per-transaction chaining

- needed for EOT
- no latching required
- but: can only be embedded easily for exclusive locks
- in general: keep the list external

Lock Manager (3)

One problem: EOT

- all locks have to be released
- lock list is available
- but puts a lot of stress on the lock manager
- chains may be scanned and locked repeatedly
- one option: lazy removal of lock entries
- allows for EOT without locking the chains

Reducing the Lock Size

Locks a relatively expensive

- typically 64-256 bytes per lock
- thousands, potentially millions of locks
- space utilization becomes a problem
- commercial DBMS limit the amounts of locks

One solution: use less locks

- space/granularity trade-off
- leads to MGL (as we will see)
- may cause unnecessary aborts

Other option: reduce the size of locks

Reducing the Lock Size (2)

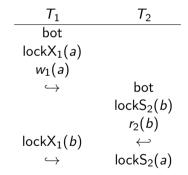
- standard locks contain a wait mechanism
- but when we use strict 2PL, we wait for transactions anyway
- it is sufficient to contain the owner in the lock
- we always wait for the owner
- shared locks are a bit problematic (requires some effort)

```
64 bit key 32 bit owner 32 bit status
```

- status include lock mode, pending writes, etc.
- concurrently held require some care (linked list, spurious wakeups, etc.)
- but that is fine if the lists are short

Deadlocks

• Example:

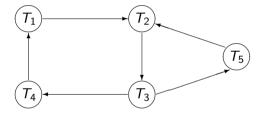


Deadlock Detection

- no TA should have to wait "forever"
- one strategy to avoid deadlocks are time-outs
 - finding the right time-out is difficult
- a precise method analyzes the waits-for graph
 - ► TAs form node, edges are induced by waits-for relations
 - if the graph is cyclic we have a deadlock

Waits-for graph

Example



- the waits-for graph is cyclic, i.e., we have a deadlock
- ullet we can break the cycle by aborting T_2 or T_3

Implementing Deadlock Detection

- timeouts are simple, fast, and crude
- cycle detection is precise but expensive

One alternative: use a hybrid approach

- use a short timeout
- after the timeout triggered, start the graph analysis
- build the wait-for graph on demand

Keeps the common case fast, deadlock detection is only slightly delayed.

Online Cycle Detection

How to find cycles in a directed graph?

- simple solution: depth-first-search and mark
- we have a cycle if we meet a marked node
- problem: O(n+m)
- executed at every check

Better: use an online algorithm

- remembers information from last checks
- only re-computes if needed

Observation: a graph is acyclic if and only if there exists a topological ordering.

Online Cycle Detection (2)

- ullet we start with an arbitrary topological ordering $<_{\mathcal{T}}$
- when trying to add a restriction B < A, we perform a check

```
if B <_T A

return true

marker[B]=2

if \neg dfs(A,B)

for each V \in [A,B]

marker[V]=0

return false

shift(A,B)
```

dynamically updates the ordering

Online Cycle Detection (3)

Depth-first search for contractions. Bounded by N and L.

```
dsf(N,L)
  marker[N]=1
  for each V outgoing from N
 if V <_{\tau} L
    if marker[V]=2
      return false
    if marker[V]=0
      if \neg dsf(V,L)
        return false
  return true
```

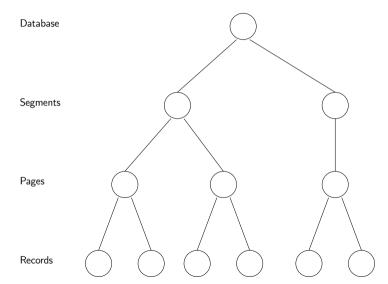
Online Cycle Detection (4)

```
Update the ordering
shift(B,A)
  marker[B]=0
  shift=0
  I = <>
  for each V \in [A,B]
    if marker[V] > 0
      L=L\circ < V >
      shift = shift + 1
      marker[V]=0
    else
      move V shift steps to the left
  place the entries in L at B-shift
```

Multi-Granularity Locking

- (strict) 2PL solves the mentioned isolation problems, except the phantom problem
- the phantom-problem cannot be solved by standard locks, as we cannot lock something that does not exist
- we can solve this by using hierarchical locks (multi-granularity locking: MGL)

MGL



Additional Lock Modes for MGL

- *S* (shared): read only
- X (exclusive): read/write
- IS (intention share): intended reads further down
- IX (intention exclusive): intended writes further down the hierarchy

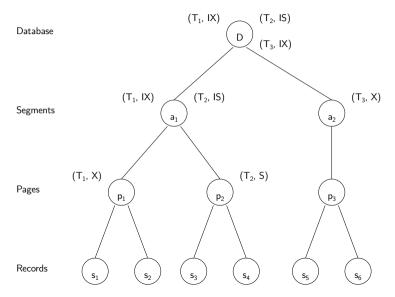
Compatibility Matrix

	current lock				
requested	none	S	X	IS	IX
S			_		_
X		_	_	_	_
IS			_		
IX		_	-		

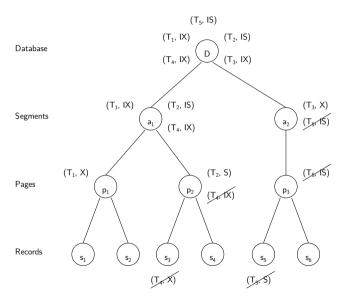
Protocol

- Locks are acquired top-down
 - ▶ for a S or IS lock all ancestors must be locked in IS or IX mode
 - ▶ for a X or IX lock all ancestors must be locked in IX mode
- locks are released bottom-up (i.e., only if no locks on descendants remain)

Example



Example (2)



Example (3)

- TAs T_4 and T_5 are blocked
- we have no deadlock here, but deadlocks are possible with MGL, too.

Using MGL for Lock Management

Another important use for MGL: lock management

- most DBMSs cannot cope with a huge number of locks
- usually an upper bound on the number of locks
- but MGL can reduce the load
- we can reduce the locks by locking higher hierarchy levels
- and then release the descendant locks
- allows for scaling the number of locks

But: can easily lead to deadlocks/aborted transactions.

Preventing Phantom Problems without MGL

Another way to prevent the phantom problem: add a lock for the "next" tuple

- adds a lock for the "next" pseudo-tuple
- non-PK scans lock this tuple shared
- insert operations lock it exclusive
- prevents phantoms

But: we may want concurrent inserts

- another lock mode just for inserts
- if the TA scans+inserts, we really want exclusive
- gets a bit tricky
- but can be solved

Timestamp Based Approaches

- timestamp based synchronization is an alternative to locking
- each TA is assigned a unique timestamp
- each operation of the TA is uses this timestamp

Assignment of timestamps varies (eager, lazy, ...), the simplest case is order by BOT.

Timestamps

- the scheduler uses the timestamps to order conflicting operations
 - ightharpoonup assume that $p_i[x]$ and $q_i[x]$ are conflicting operations
 - \triangleright $p_i[x]$ is executed before $q_j[x]$, iif the timestamp of T_i is older than the timestamp of T_j

Timestamps (2)

- ullet the scheduler annotates each data item x with the timestamp of the last operations on x
- timestamps are stored separately for each type of operation q: max-q-scheduled(x)
- when the scheduler tries to execute an operator p, the timestamp of p is compared to all max-q-scheduled(x) that conflict with p
- if the timestamp of p is older than any max-q-scheduled(x) the operations is rejected (and the TA aborted)
- otherwise p is executed and max-p-scheduled(x) is updated

Commit Order

- using the basic timestamp approach might produce non-recoverable schedles
- we can guarantee recoverability by committing TAs in timestamp order
- the commit of a TA T_i is delayed as long as transaction from which T_i has read are still active.

Ideally, timestamps are given out in commit order

- hard to know beforehand
- one alternative: transaction reordering

Limitations

Timestamps are used only relatively rarely

- does not avoid the phantom problem
- aborts TAs if there is any indication of problems
- every read operations is implicitly a write (updating the timestamps)

But it also has some strength

- can synchronize an arbitrary number of items (unlike locks)
- easy to distribute/parallelize

Might become more attractive considering current hardware trends.

Snapshot Isolation

- the DBMS has to keep track of all updates performed by a TA
- needed to undo a TA
- this information is usually available even after a TA committed
- therefore the DBMS can (conceptually) remove the effect of any TA

This can be used to isolate transaction:

- at BOT, the TA is assigned a timepoint T
- all committed changes before are visible
- all changes after T are removed from the data view
- · conceptually produces a snapshot of the data

Snapshot Isolation (2)

How to implement SI?

- makes use of the transaction log
- every page contains the LSN
- indicates the last change
- pages with old LSN can be read safely
- for pages with newer LSN the log is checked to eliminate recent changes

Snapshot Isolation (3)

Snapshot isolation has some very nice properties:

- no need for read locks (which could be millions)
- read operations never wait
- serializability (but see below)

Limitations:

- only safe for read-only transactions!
- a read-write transaction must not use snapshot isolation if the schedule has to be serializable
- still, many systems use snapshot isolation even for r/w TAs

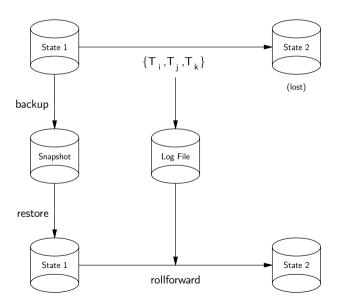
Recovery

- a DBMS must not lose any data in case of a system crash
- main mechanisms of recovery:
 - database snapshots (backups)
 - log files

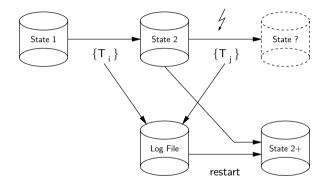
Recovery (2)

- a database snapshot is a copy of the database at a certain point in time
- the log file is a protocol of all changes performed in the database instance
- obviously the main data, the database snapshots, and the log-files should not be kept on the same machine...

System Failure



Main Memory Loss



- problem: some TAs in $\{T_i\}$ where still active, some committed already
- restart reconstructs state 2 + all changes by comitted TAs in $\{T_j\}$

Aborting a Transaction

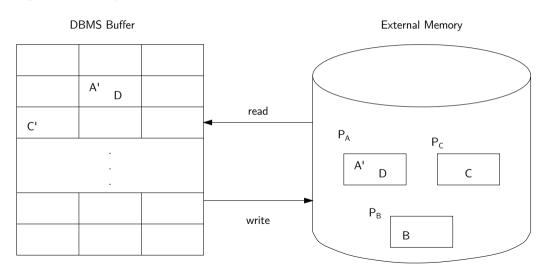
- log files can also be used to undo the changes performed by an aborted TA
- the functionality is needed anyway (system crash)
- can be used for "normal" aborts, too

We now look more closely at the implementation.

Classification of Failures

- local failure within a non-committed transaction
 - effect of TA must undone
 - R1 recovery
- failure with loss of main memory
 - ▶ all committed TAs must be preserved (R2 recovery)
 - ▶ all non-committed TAs must be rolled back (R3 recovery)
- failure with loss of external memory
 - R4 recovery

Storage Hierarchy



Storage Hierarchy (2)

- Replacement strategies for buffer pages
 - ▶ ¬steal: pages that have been modified by active transactions must not be replaces
 - > steal: any non-fixed pages can be replaced if new pages have to be read in

Storage Hierarchy (3)

- write strategies for committed TAs
 - force strategy: changes are written to disk when a TA commits
 - ▶ ¬force strategy: changed pages may remain in the buffer and are written back at some later point in time

Effects on Recovery

	force	$\neg force$		
¬steal	• no redo	• redo		
	• no undo	• no undo		
steal	• no redo	• redo		
	• undo	• undo		

Update Strategies

- Update in Place
 - each page corresponds to one fixed position on disk
 - the old state is overwritten
- twin-block approach

P_A^0	P_A^1	P_B^0	P_B^1	P_C^0	P_C^1	

- shadow pages
 - only changed pages are replicated
 - less redundancy than with the twin-block approach

System Configuration

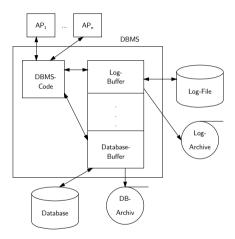
In the following we assume a system with the following configuration

- steal
- ¬force
- update-in-place
- fine-grained locking

ARIES

- The ARIES protocol is a very popular recovery protocol for DBMSs
- The log file contains:
 - Redo Information: contains all information necessary to re-apply changes
 - ▶ Undo Information: contains all information necessary to undo changes

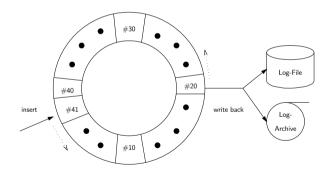
Writing the Log



- The log information stored written two times
 - ▶ log file for fast access: R1, R2, and R3 recovery
 - ▶ log archive: R4 recovery

Writing the Log (2)

• organization of the log ring-buffer:



Writing the Log (3)

- Write Ahead Log Principle
 - before a transaction is committed, all corresponding log entries must have been written to disk
 - before a modified page is written back to disk, all log entries involving this page must have been written to disk
- this is called forcing the log

Required for Durability.

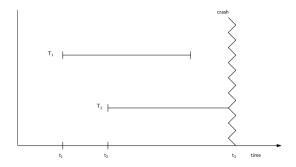
Writing the Log (4)

Some care is needed when writing the log to disk

- disks are not byte addressable
- larger chunks, usually 512 bytes
- remember, the system may crash at any time
- partial writes to the last block are dangerous
- might require additional padding when forcing the log
- related problem: partial page writes

Some of these issues can be solved by hardware.

Restart after Failure

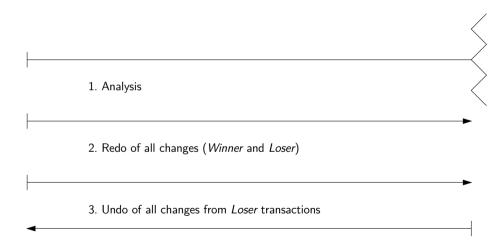


- TAs like T_1 are winner transactions: they must be replayed completely
- TAs like T_2 are *loser* transactions: they must be undone

Restart Phases

- Analysis:
 - ightharpoonup determine the *winner* set of transactions of type T_1
 - ightharpoonup determine the *loser* set of transactions of type T_2 .
- Repeating History:
 - all operations contained in the log are applied to the database instance in the original order
- Undo of Loser Transactions:
 - the operations of loser transactions are undone in the database instance in reverse order

Restart Phases (2)



Structure of Log Entries

[LSN,TA,PageID,Redo,Undo,PrevLSN]

- Redo:
 - physical logging: after image
 - logical logging: code that constructs the after image from the before image
- Undo:
 - physical logging: before image
 - logical logging: code that constructs the before image from the after image

Structure of Log Entries (2)

- LSN (Log Sequence Number),
 - ► a unique number identifying a log entry
 - LSNs must grow monotonically
 - allows for determining the chronological order of log entries
 - typical choice: offset within log file (i.e., implicit)
- TA
 - transaction ID of the transaction that performed the change

Structure of Log Entries (3)

- PageID
 - the ID of the page where the update was performed
 - if a change affects multiple pages, multiple log records must be generated
- PrevLSN,
 - pointer to the previous log entry of the corresponding transactions
 - needed for performance reasons

Note: often there is a certain asymmetry: physical redo (one page), logical undo (multiple pages)

Example

	\mathcal{T}_1	T_2	Log [LSN,TA,PageID,Redo,Undo,PrevLSN]
1.	вот		$[#1, T_1, BOT, 0]$
2.	$r(A, a_1)$		• • •
3.	, , ,	вот	[#2, <i>T</i> ₂ , BOT , 0]
4. 5.		$r(C, c_2)$	
	$a_1 := a_1 - 50$		
6.	$w(A,a_1)$	100	$[\#3, T_1, P_A, A=50, A+50, \#1]$
7.		$c_2 := c_2 + 100$	[#4 T B C 100 C -100 #2]
8. 9.	"(P b.)	$w(C, c_2)$	$[\#4, T_2, P_C, C+=100, C-=100, \#2]$
10.	$egin{array}{l} r(B,b_1) \ b_1 := b_1 + 50 \end{array}$		
11.	$w(B,b_1)$		$[#5, T_1, P_B, B+=50, B-=50, #3]$
12.	commit		$[\#6, T_1, \mathbf{commit}, \#5]$
13.		$r(A, a_2)$	[,, -, -1, -3, ,, -]
14.		$a_2 := a_2 - 100$	
15.		$w(\overline{A}, a_2)$	$[\#7, T_2, P_A, A-=100, A+=100, \#4]$
16.		commit	[#8, T_2 , commit, #7]

The Classical Architecture

The Phases - Analysis

- the log contains BOT, commit, and abort entries
- the log is scanned sequentially to identify all TAs
- when a *commit* is seen, the TA is a *winner*
- when a abort is seen, the TA is a loser
- TAs that neither commit nor abort are implicitly *loser*

Winner have to be preserved, loser have to be undone

The Phases - Redo

Redo brings the DB into a consistent state

- some changes might still be in main memory at the crash (force)
- changes can be incomplete (e.g., B-tree split)
- but the log contains everything

Redo is done by one forward pass

- all log entries contain the affected page
- the pages contain LSN entries
- if the LSN of the page is less than the LSN of the entry, the operation must be applied
- the LSN is updated afterwards!
- allows for identifying the current state

Afterwards the DB has a known state.

The Phases - Undo

Eliminates all changes by *loser* transactions.

- during analysis, DBMS remembers last LSN of each transaction
- transactions that aborted on their own can be ignored (no "last operation", all undone)
- active TAs have to be rolled back

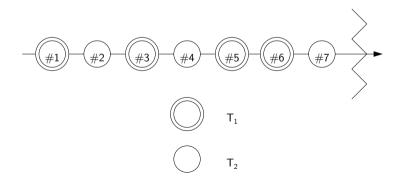
Log is read backwards

- lastLSN pointers are used for skipping
- all encountered operations are undone
- produces new log entries (redo the undo)

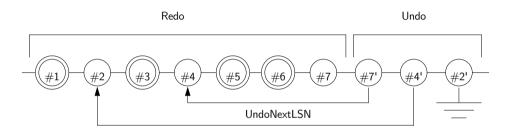
Idempotent Restart

$$undo(undo(\cdots(undo(a))\cdots)) = undo(a)$$

 $redo(redo(\cdots(redo(a))\cdots)) = redo(a)$



Idempotent Restart (2)



- CLRs (compensating log records) for undone changes
- #7' is a CLR for #7
- #4' is a CLR for #4

Log Entries after Restart

$$[\#1, T_1, \mathbf{BOT}, 0]$$

$$[\#2, T_2, \mathbf{BOT}, 0]$$

$$[\#3, T_1, P_A, A-=50, A+=50, \#1]$$

$$[\#4, T_2, P_C, C+=100, C-=100, \#2]$$

$$[\#5, T_1, P_B, B+=50, B-=50, \#3]$$

$$[\#6, T_1, \mathbf{commit}, \#5]$$

$$[\#7, T_2, P_A, A-=100, A+=100, \#4]$$

$$\langle \#7', T_2, P_A, A+=100, \#7, \#4 \rangle$$

$$\langle \#4', T_2, P_C, C-=100, \#7', \#2 \rangle$$

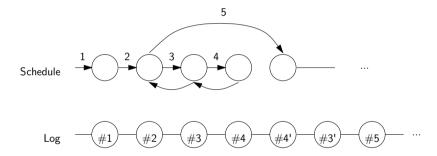
$$\langle \#2', T_2, -, -, \#4', 0 \rangle$$

CLRs are marked by \(\lambda \ldots \right)

CLR

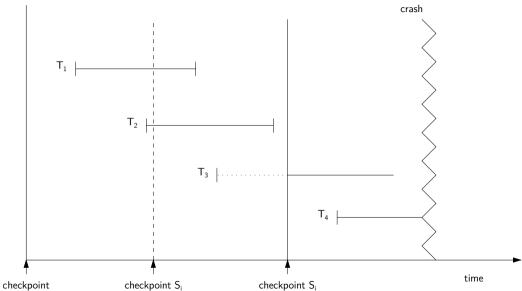
- a CLR is structured as follows
 - LSN
 - ► TA
 - PageID
 - Redo information
 - PrevLSN
 - UndoNxtLSN (pointer to the next operation to undo)
- no undo information (redo only)
- prevLSN/undoNxtLSN could be combined into one (prevLSN is not really needed)

Partial Rollback



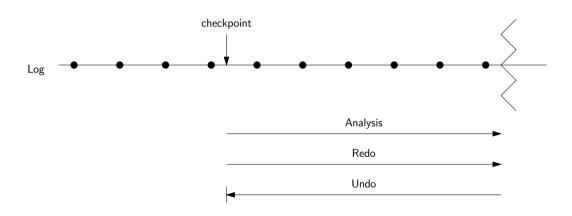
- Steps 3 and 4 are rolled back
- necessary to implement save points within a TA





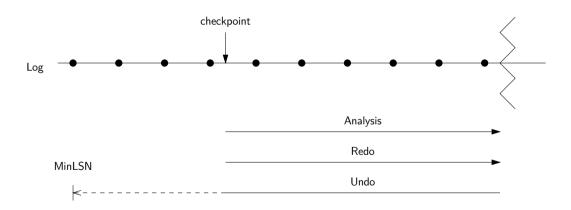
Checkpoints (2)

• transaction consistent:

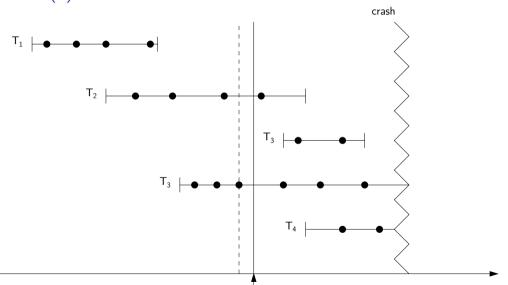


Checkpoints (3)

• action consistent:

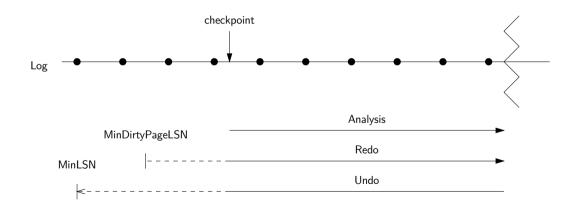


Checkpoints (4)



Checkpoints (5)

• fuzzy checkpoints:



Fuzzy Checkpoints

- modified pages are not forced to disk
- only the page ids are recorded
- *Dirty Pages*=set of all modified pages
- MinDirtyPageLSN: the minimum LSN whose changes have not been written to disk yet